

Jitendra Kumar¹, Pranav Upadhayay², Devesh Kumar³

Research Scholar, Dept of Applied Physics, School for Physical Sciences, Babasaheb Bhimrao Ambedkar

University, Lucknow, India^{1, 2}

Associate Professor, Dept of Applied Physics, School for Physical Sciences, Babasaheb Bhimrao Ambedkar

University, Lucknow, India³

Abstract: Ferroelectric liquid crystalline materials are of great interest due to their important industrial applications. In recent years, a field of research that is growing steadily is the photo-induced phenomenon in which the wavelengths of incident light impinge on the material stability. Photo stability of liquid crystal (LC) materials play a crucial role in affecting the lifetime of liquid crystal display (LCD), and memory devices. In direct-view displays, ultraviolet (UV) light is often used to seal the LC panels. Here we will discuss the photo responsive behavior of ferroelectric liquid crystal based on the quantum mechanical calculations. The electronic transitions, UV-Visible absorption wavelength, HOMO (highest occupied molecular orbital) and LUMO (lowest unoccupied molecular orbital) energies will also be presented. Further, ultraviolet (UV) stability of the molecules will be discussed in the light of absorption wavelength and electronic transition oscillator strength (f).

Keywords: Ferroelectric liquid crystal, DFT, UV-VIS, Raman.

I. INTRODUCTION

physical properties. They possess large birefringence and very accurate results. [7,8] extremely sensitive towards external field. Ferroelectric liquid crystals are enhanced phase of LCs owing to its chemical and physical view point. The most attractive Optimization of molecular geometry and total-energy aspects of this new class of liquid crystals are in their polarity and hilarity.[1, 2, 3,4,5]

Despite being formed from achiral molecules, the absorption in the ordinary axis is higher as compared to the extraordinary axis because of the rod-like shape of the ferroelectric LCs. The rod like molecules can move around their long axis while the oscillations around the short axis are slow. Electro-optical response of Ferroelectric liquid crystal is much faster than other liquid crystal. We have observed the properties like polar switching and electroconvection pattern in the entire nematic range. Ferroelectric phases are not only be of fundamental scientific interest for soft matter physics, but also these phases are considered as possible next generation LC displays with enhanced switching performance. [6].

In this paper molecular structure along with physical and Spectroscopic properties of non racemic liquid crystal materials of general structure A of figure 1, possessing a phenyl benzoate core and chiral nonracemic 2-alkoxy-1propoxy tail unit derived from ethyl acetate, are described. These interesting compounds, and a number of other FLC molecule have a long chain hydrocarbon head and ending with a straight terminus. The simulation of UV-Vis spectra by computational chemistry tools is particularly appealing since contemporary approaches are proficient to provide the results with good accuracy. Of particular importance in this sense, methods based on density function theory (DFT) and time-dependent density

Liquid crystals (LCs) are advance material because of its functional theory (TD-DFT) both of the method provide

ISSN (Online) 2393-8021 ISSN (Print) 2394-1588

II. METHODOLOGY

calculations were performed utilizing density-functional theory (DFT) which has a proven track record for characterization/ correlation/ explanation of properties of vivid variety of molecules.[9,10]The structures were created using Gauss View 5.0. The molecular structures were fully optimized without any constrain and frequency were calculated with B3LYP [11, 12, 13] hybrid functional for Gaussian type orbital's (GTOs) and 6-31G**[14] basis set using Gaussian 09[15]. Same software has also been used for determining UV-VIS spectroscopy through time-dependent density functional theory (TD-DFT).

III. RESULT

Optimized geometry of these compounds have shown in figure 2. Physical and spectral properties of these compounds are listed in Table 1 and Table 2 respectively. Spectroscopic results namely UV-VIS absorption spectra, Raman Activity and IR spectra have been presented in figure 3 and figure 4.

Figure 4 shows the UV absorption spectra of DOBA (curve 1), DOBAMBC (curve c), and HOBACPC (curve 4), suspension in the range of 440-300 nm, which is due to the π - π * transitions. In case of DOBA_8 (curve 2) and MORA_6 (curve 6) the transition peak 180 nm, a small shoulder near to 250 nm.

Compound (4) is most stable as it has the lowest total energy -1711.378621 a.u. and (5) has the highest energy



International Advanced Research Journal in Science, Engineering and Technology Vol. 2, Issue 10, October 2015

greatest while that of (4) is least amongst all at 0.157476 is highest. Zero field polarizability of compound (5) is a.u. and 0.136483 a.u respectively. Dipole Moment of lowest at 336.6193333 a.u. and that of compound (2) is these compounds varies from 3.4024 a.u. for compound highest at 459.46 a.u.

1218.293876 a.u. HOMO-LUMO gap of compound (2) is (3) which is lowest to 5.479 a.u. for compound (5) which

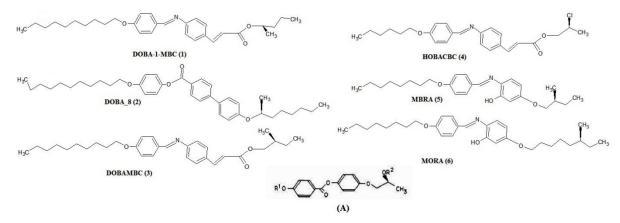


Fig.1. Chemical structures of the compounds.

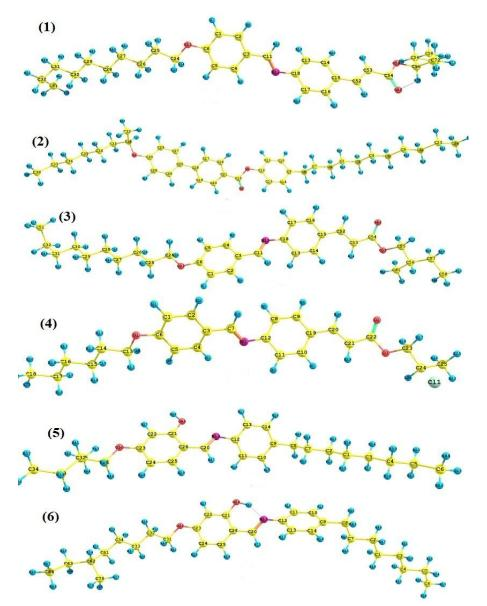


Fig.2. Optimized geometry of compounds.



MOLECULE NAME	TOTAL ENERGY (a.u.)	HOMO-LUMO GAP (a.u.)	DIPOLE MOMENT (a.u.)	POLARIZABILITY (a.u.)
DOBA	-1487.684411	0.137109	5.2929	435.1103333
DOBA_8	-1705.146717	0.157476	3.8988	459.46
DOBAMBC	-1487.680203	0.137022	5.479	434.283
HOBACPC	-1711.378621	0.136483	5.4307	375.9716667
MBRA	-1218.293876	0.155362	3.8773	336.6193333
MORA	-1375.573387	0.1495	3.4024	387.9413333

TABLE 1. PHYSICAL PROPERTIES

TABLE2. SPECTRAL PROPERTIES

MOLECULE NAME	UV-VIS (nm) peak	INFRA RED (cm ⁻¹) peak	RAMAN (cm ⁻¹) peak
DOBA	360	1200	1650
DOBA_8	180	1250	1700
DOBAMBC	360	1200	1600
HOBACPC	360	1200	1600
MBRA	170	1350	1650
MORA	180	1700	1650

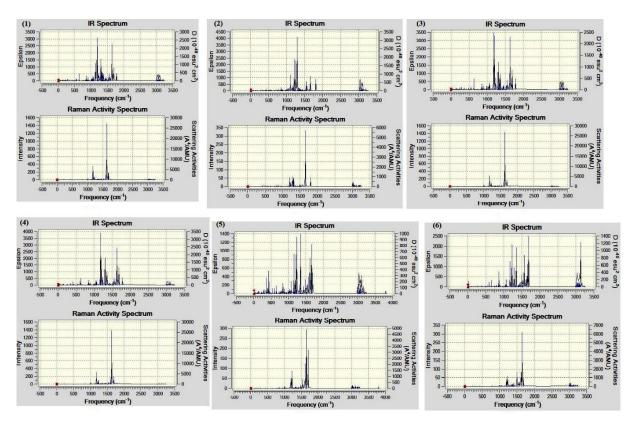


FIG.3. IR Spectra and Raman Activity spectra of compounds



International Advanced Research Journal in Science, Engineering and Technology Vol. 2, Issue 10, October 2015

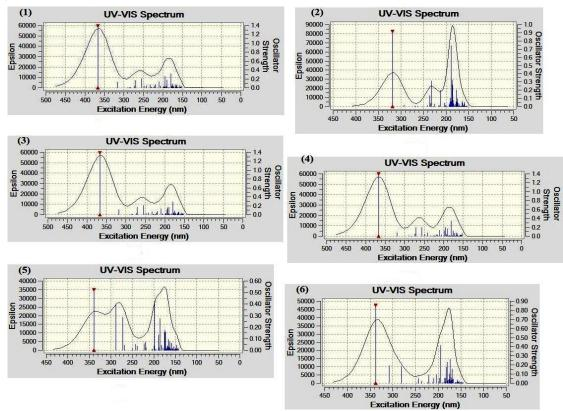


FIG.4. UV-VIS Spectrum of compounds.

IV. DISCUSSION AND CONCLUSION

Total energy of MBRA has the highest while HOBACPC is having lowest energy among these. HOMO-LUMO GAP of DOBAMBC is least. HOBACPC possesses highest dipole moment. DOBA_8 has the greatest value of molecular polarizability. Although all these compounds are very similar in their basic structures, still these variations are arising due to difference in substituent groups and end alkyl chains. There is also presence of hydrogen bond in compound (6).

In recent years many unusual property of the ferroelectric Liquid crystal have been reported, The B3LYP/6-31G** method is good for the structural and electronic properties of analysis. The molecular orbital analysis of (HOMO and LUMO) of molecules 1-6 provides a reasonable qualitative indication of the excitation properties and the electron transport because of the relative order of the orbitals.

REFERENCES

- A. Šusteand V. Šunjić "Synthesis and mesomorphic properties of novel phenacylpyridines and their copper complexes." in Liq Cryst. 1996; 20:219–224.
- [2] C.V. Yelamaggad, U.S. Hiremath, D.S. Shankar Rao ".Cholesterol-based dimesogenic bidentate ligands and their Cu(II) and Pd(II) metal omesogens". in Liq Cryst.; vol. 28 pp. 351–355. 2001.
- [3] M. Hird "Ferro electricity in liquid crystals-materials, properties and applications." Liq Cryst. ;vol. 38, pp. 1467–1493. 2011
 [4]P. Lakshmi Praveen1 and Durga P. Ojha "The Influence of Alkyl Chain
- [4]P. Lakshmi Praveen1 and Durga P. Ojha "The Influence of Alkyl Chain Length and Solvent son Configurational Probability of Liquid Crystalline Materials: A Computational Approach" in Mol. Cryst. Liq. Cryst., Vol. 608: pp. 72–81, 2015
- [5] David M. Walba, S tacey C. Slater, William N. Thurmes, Noel A. Clark Mark A. Handschy, and Frank Supon'b "Design and Synthesis of a New Ferroelectric Liquid Crystal Family. Liquid Crystals Containing a Nonracemic 2-Alkoxy- 1 -propoxy Unit" J. Am. Chem.Soc., Vol. 108, pp. 5210-5221, 1986

- [6] P. Lakshmi Praveen1 and Durga P. Ojha "Calculation of spectral shifts in UV-visible region and photo stability of thermotropic liquid crystals: Solvent and alkyl chain length effects" Journal of Molecular Liquids 169 (2012) 110–116
- [8]Y. Koizumi, M. Ono, and H. Furue "Application of Ferroelectric Liquid Crystals Optical Devices "Mol. Cryst. Liq. Cryst., Vol. 596: pp. 106–112, 2014
- [9]W. M. Zoghaib, Carboni, H. Al-Hinai, S. Al-Abri, I S. Al-Kasbi, I E. Al-Nasseri, M. Al-Masroori, M. Al-Yahyaee, And S. Al-Busaidi "A Novel Series of Chiral Fluorinated Organosiloxane Liquid Crystals "Mol. Cryst. Liq. Cryst., Vol. 612: pp. 183–190, 2015
- [10]P. Lakshmi Praveen and Durga P. Ojha, "Effect of Molecular Interactions and Homologue Number on UV Absorption Spectra of Liquid Crystalline Alkyl Cyanobiphenyl Dimers: DFT Calculations" in Mol. Cryst. Liq. Cryst., Vol. 606: pp. 75–89, 2015
- [11]A. K. Vardhaman, P. Barman, S. Kumar, C. V. Sastri, D. Kumar, S. P. de Visser, "Comparison of the Reactivity of Nonheme Iron(IV)–Oxo versus Iron(IV)–Imido Complexes: Which is the Better Oxidant?" Angew. Chem. Int. Ed., 52, (2013), 12288.
- [12] D.Umadevi, S. Panigrahi, G.N.Sastry, Acc. "Non covalent Interaction of Carbon Nanostructures" Chem. Rev. Vol. 47, pp. 2574. 2014
- [13]A. D. Becke," Density-functional thermo chemistry. III. The role of exact exchange" J. Chem. Phys. 1993, 98, (1993), 5648.
- [14]C. Lee, W. Yang, R. G. Parr, Phys. Rev. B, vol. 37, pp. 785, 1988.
- [15]P. J. Hay, W. R. Wadt," Ab initio effective core potentials for molecular calculations. Potentials for the transition metal atoms Sc to Hg" J. Chem. Phys., vol. 82, pp. 270, 1985.
- [16]Gaussian-09, Revision B.01, M. J. Frisch, G. W. Trucks, H. B. Schlegel, G. E. Scuseria, M. A. Robb, J. R. Cheese man, G. Scalmani, V. Barone, B. Mennucci, G. A. Petersson, H. Nakatsuji, M. Caricato, X. Li, H. P. Hratchian, A. F. Izmaylov, J. Bloino, G. Zheng, J. L. Sonnenberg, M. Hada, M. Ehara, K. Toyota, R Fukuda, J. Hasegawa, M. Ishida, T. Nakajima, Y. Honda, O. Kitao, H.. Nakai, T. Vreven, J. A. Montgomery, Jr., J. E. Peralta, F. Ogliaro, M. Bearpark, J. J. Heyd, E. Brothers, K. N. Kudin, V. N. Staroverov, T. Keith, R. Kobayashi, J. Normand, K. Raghavachari, A. Rendell, J. C. Burant, S. S. Iyengar, J. Tomasi, M. Cossi, N. Rega, J. M. Millam, M. Klene, J. E. Knox, J. B. Cross, V. Bakken, C. Adamo, J. Jaramillo, R. Gomperts, R. E. Stratmann, O. Yazyev, A. J. Austin, R. Cammi, C. Pomelli, J. W. Ochterski, R. L. Martin, K. Morokuma, V. G. Zakrzewski, G. A. Voth, P. Salvador, J. J. Dannenberg, S. Dapprich, A. D. Daniels, O. Farkas, J. B. Foresman, J. V. Ortiz, J. Cioslowski, and D. J. Fox, Gaussian Inc., Wallingford CT, (2010)